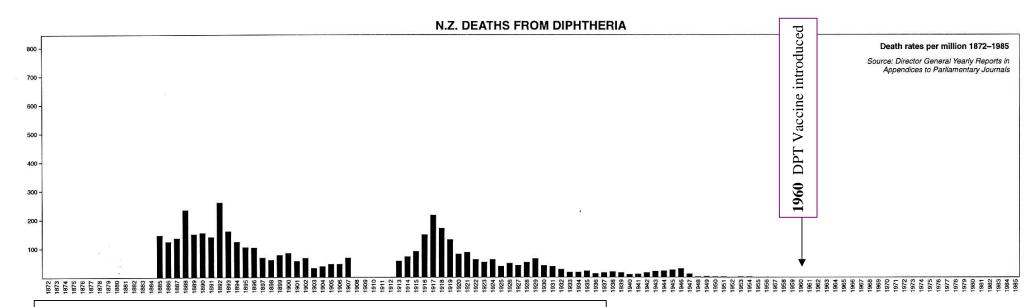
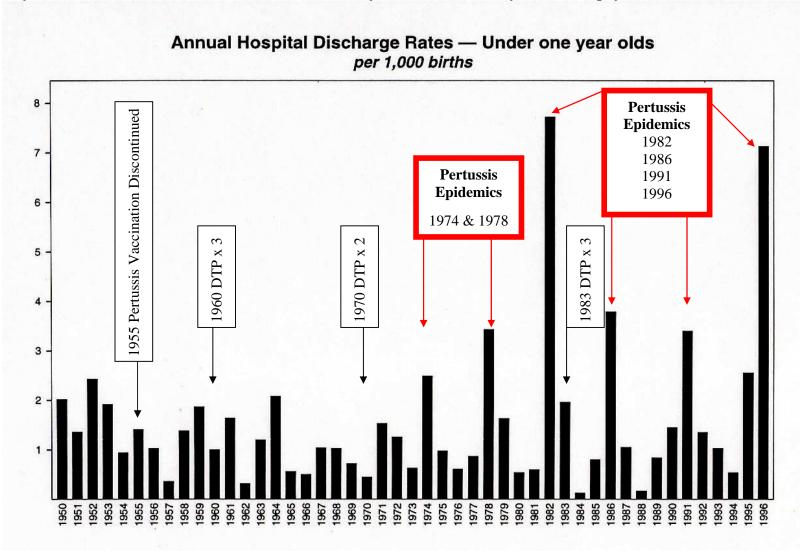
# N.Z. DEATHS FROM DIPHTHERIA 1872-1985 (Death rates per million)



Source: Director General Yearly Reports in Appendices to Parliamentary Journals

### **N.Z. Pertussis Annual Hospital Discharge Rates**

As pertussis vaccination increased, the number of under one-year-olds that were hospitalised during epidemics increased.



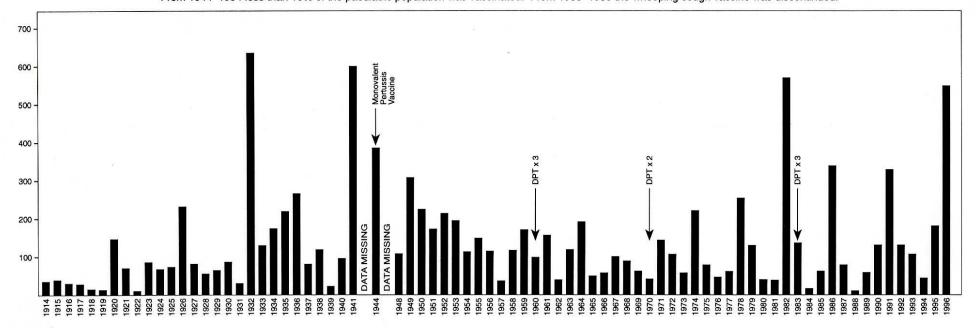
Source for basic graph from NZ Family Physician page 48

WHOOPING COUGH: Annual numbers of patients discharged from (or dying) in New Zealand public hospitals From 1944-1954 less than 10% of the paediatric population was vaccinated. From 1955-1959 whooping cough was discontinued.

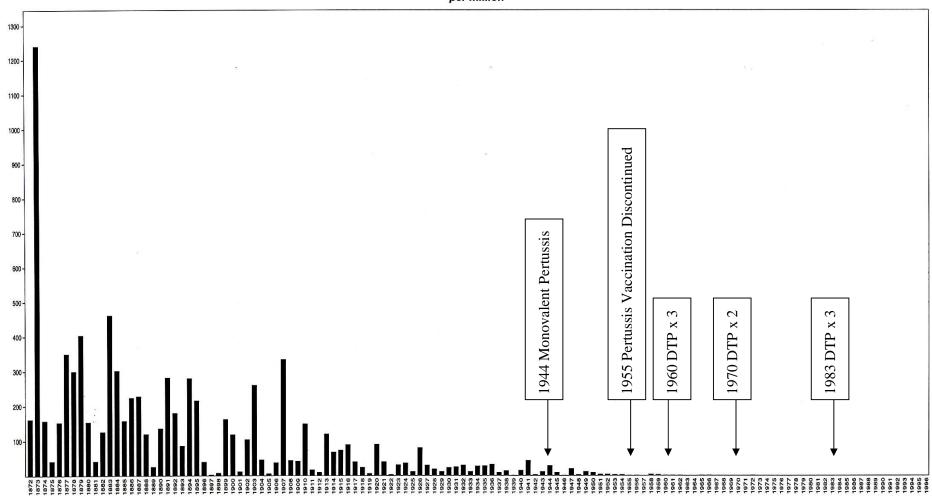
WHOOPING COUGH:

Annual numbers of patients discharged from (or dying) in New Zealand public hospitals

From 1944–1954 less than 10% of the paediatric population was vaccinated. From 1955–1959 the whooping cough vaccine was discontinued.

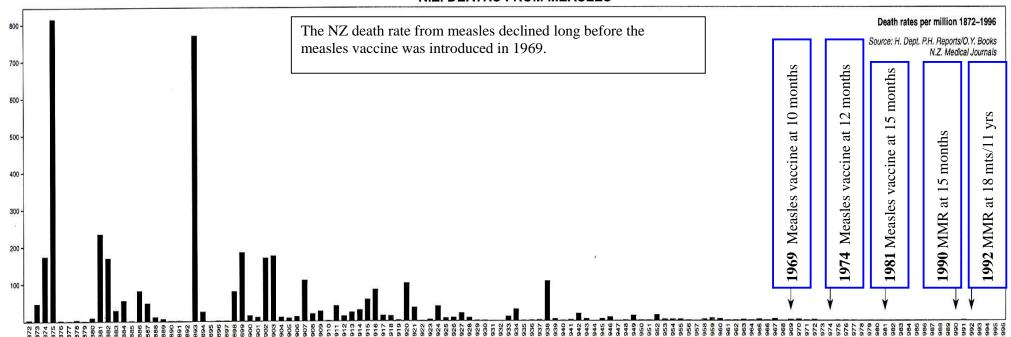


## Whooping Cough Deaths per million



### N.Z. DEATHS FROM MEASLES Death rates per million 1872-1996

#### **N.Z. DEATHS FROM MEASLES**



Source: Health Dept. P.H Reports/O.Y. Books N.Z. Medical Journals